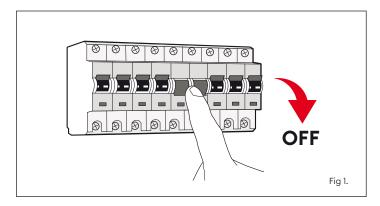
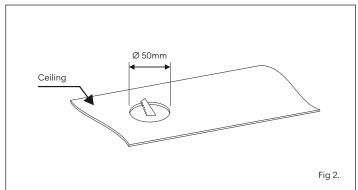
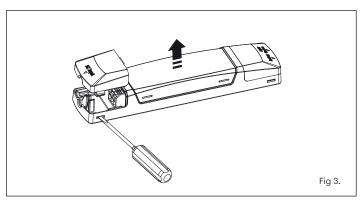
## Salvus Emergency Route - Recessed

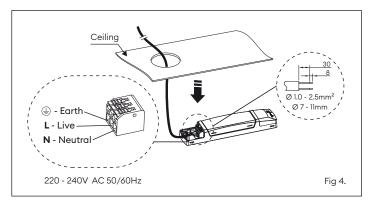
collingwood

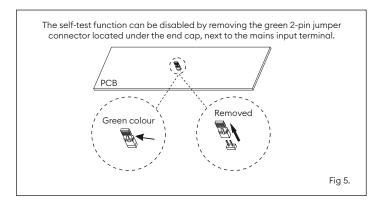
Installation instructions

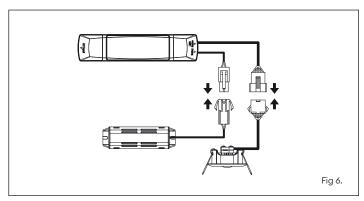


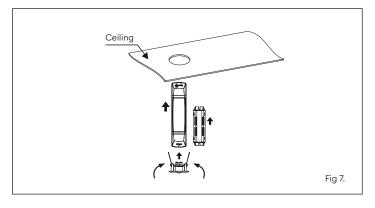


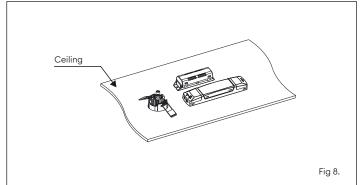












- t +44 (0) 1604 495 151 | f +44 (0) 1604 495 095 | e sales@collingwoodgroup.com | w collingwoodlighting.com Collingwood Lighting, Brooklands House, Sywell Aerodrome, Sywell, Northampton NN6 0BT, United Kingdom
- (a) t +32 (0)4 351 91 40 | e info@indigo-lighting.com | w www.indigo-lighting.com | lndigo S.A. / N.V. Rue de la légende 32 G, 4141 Srimont Belgique

### Salvus Emergency Route - Recessed



Installation instructions

#### **Installation Data**

- · Isolate the mains supply, prior to wiring.
- This unit must be wired by a qualified electrician or suitable competent person.
- Battery must be replaced when the unit no longer meet its rated emergency duration, or if a battery fault occurs. Contact Collingwood Lighting for a suitable replacement.
- · The light source contained in this luminaire shall only be replaced by the manufacturer or his service agent or a similar qualified person.

LED indicator status								
Indicator	Status	LED indicator flash code						
Green	No Faults	ON						
	Battery Fault	Flashing once every 3s						
Red	LED Fault	Flashing twice every 3s						
	Duration Time: <3hours	Flashing three times every 3s						
	Self-Test Mode	Yearly Test	Monthly Test	Manual Test				
		Flashing four times every 1s (Last 3 hours)	Flashing four times every 1s (Last 10 mins)	Flashing four times every 1s (Last 5 mins)				

### Test switch functionality

- Hold test button for 1s reset the self-test timer for yearly and monthly test.
- Hold test button for 3s start 5min functional test.



Disposal of this product should be separate from household waste. Please separate these items from other types of waste and recycle them responsibly to promote the sustainable reuse of material resource. Household users should contact their local government office for details of where and how they can take these items for environmentally safe recycling.



5 year warranty

- t +44 (0) 1604 495 151 | f +44 (0) 1604 495 095 | e sales@collingwoodgroup.com | w collingwoodlighting.com Collingwood Lighting, Brooklands House, Sywell Aerodrome, Sywell, Northampton NN6 0BT, United Kingdom
- (a) t +32 (0)4 351 91 40 | e info@indigo-lighting.com | w www.indigo-lighting.com | lndigo S.A. / N.V. Rue de la légende 32 G, 4141 Srimont Belgique

# Salvus Emergency Route - Recessed



Installation instructions

Emergency installation and maintenance record							
Product:	_						
Installer:							
Date installed:							
Commissioning by:							
Date commisioned :							

	Year 1		Year 2		Year 3		Year 4	
Month	Signed	Date	Signed	Date	Signed	Date	Signed	Date
1								
2								
3								
4								
5								
6								
7								
8								
9								
10								
11								
12								



Disposal of this product should be separate from household waste. Please separate these items from other types of waste and recycle them responsibly to promote the sustainable reuse of material resource. Household users should contact their local government office for details of where and how they can take these items for environmentally safe recycling.



5 year warranty

- a t +44 (0) 1604 495 151 | f +44 (0) 1604 495 095 | e sales@collingwoodgroup.com | w collingwoodlighting.com Collingwood Lighting, Brooklands House, Sywell Aerodrome, Sywell, Northampton NN6 0BT, United Kingdom
- t +32 (0)4 351 91 40 | e info@indigo-lighting.com | w www.indigo-lighting.com | Indigo S.A. / N.V. Rue de la légende 32 G, 4141 Srimont Belgique